
## Instruction for Cat 6 UTP EUROLAN Q-PLUG: 13A-U6-11WT

1. Remove Cable' Jacket




4. After arrangement, cut 2mm away




2. Cut the Cross





5. Assemble Plug by wiremap 568A or 568B



6. Cut the Balance Wires and Crimping Plug by the Squeezing the Crimping Tool



7. Completion.

